# AMBER SKYE

FLOOR PLANS

# One inspiring icon.

The fascinating motions of sea waves. The pearlescent colours of water.

The invigorating breeziness of sea shores. The magnificent allure of oceania living is encapsulated in one private residential beacon in the East.

Welcome to Amber Skye.





# Site Plan



Artist's Impression

# Legend

- A Main Entrance
- B Feature Green Wall
- C Guard House
- D Cascade Planter
- E Drop Off and Waiting Area
- F Drop Off Water Feature
- G Children's Topo Playground
- H Pool Deck
- I Kids' Pool
- J Poolside Water Feature

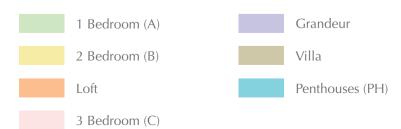
- K 48m Lap Pool
- L Jacuzzi
- M Hammock Lounge
- N Dining Pavilion
- O BBQ Area
- P Poolside Shower
- Q Clubhouse Gym (Level 2)
- R Steam Room (Level 2)

Level 13: Sky Terrace

# Choice Units

	07	06	05	04		03	02	01	
22nd					22nd				
21st	PH 4 (#20-07) 308 sqm	PH 2 (#20-05) 311 sqm		PH 3 (#20-04) 308 sqm	21st	PH 6 (#20-03) 382 sqm	PH 1 (#20-02) 309 sqm	PH 5 (#20-01) 381 sqm	
20th					20th				
19th	B2 104 sqm	A2 59 sqm	Loft	B2 104 sqm	19th	C1 124 sqm	B1 92 sqm	C1 124 sqm	
18th	B2 104 sqm	Loft	113 sqm	B2 104 sqm	18th	C1 124 sqm	B1 92 sqm	C1 124 sqm	
1 <i>7</i> th	B2 104 sqm	113 sqm	A1 49 sqm	B2 104 sqm	17th	C1 124 sqm	B1 92 sqm	C1 124 sqm	
16th	B2 104 sqm	Loft	A2 59 sqm	B2 104 sqm	16th	C1 124 sqm	B1 92 sqm	C1 124 sqm	
15th	B2 104 sqm	113 sqm	Loft 113 sqm	B2 104 sqm	15th	C1 124 sqm	B1 92 sqm	C1 124 sqm	
14th	B2 104 sqm	A1 49 sqm		B2 104 sqm	14th	C1 124 sqm	Sky Terrace	C1 124 sqm	
13th	B2 104 sqm	A2 59 sqm	Loft 113 sqm	B2 104 sqm	13th	C1 124 sqm	Sky Tellace	C1 124 sqm	
12th	B2 104 sqm	Loft		B2 104 sqm	12th	C1 124 sqm	B1 92 sqm	C1 124 sqm	
11th	B2 104 sqm	113 sqm	A1 49 sqm	B2 104 sqm	11th	C1 124 sqm	B1 92 sqm	C1 124 sqm	
10th	B2 104 sqm	Loft	A2 59 sqm	B2 104 sqm	10th	C1 124 sqm	B1 92 sqm	C1 124 sqm	
9th	B2 104 sqm	113 sqm	Loft	B2 104 sqm	9th	C1 124 sqm	B1 92 sqm	C1 124 sqm	
8th	B2 104 sqm	A1 49 sqm	113 sqm	B2 104 sqm	8th	C1 124 sqm	B1 92 sqm	C1 124 sqm	
7th	B2 104 sqm	A2 59 sqm	Loft	B2 104 sqm	7th	C1 124 sqm	B1 92 sqm	C1 124 sqm	
6th	B2 104 sqm	Loft	113 sqm	B2 104 sqm	6th	C1 124 sqm	B1 92 sqm	C1 124 sqm	
5th	B2a 119 sqm	113 sqm	A1 49 sqm	B2a 119 sqm	5th	C1a 142 sqm	B1a 113 sqm	C1a 142 sqm	
4th	Grandeur 3	Loft	Loft	Grandeur 2	4th	Grandeur 4	Grandeur 1	Grandeur 4	
3rd	247 sqm	113 sqm	113 sqm	247 sqm	3rd	277 sqm	236 sqm	277 sqm	
2nd					2nd		Gym		
1st				Garden Villa 430 sqm	1st	Grand Villa 1 470 sqm	Clubhouse	Grand Villa 2 481 sqm	
B1									
B2	Car park								

# Unit Types

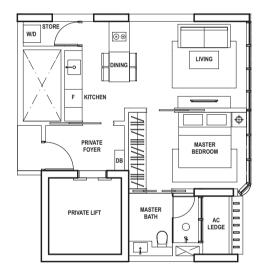


# Type A1

1 Bedroom 49 sq.m. (527 sq.ft.)

#08-06, #14-06

(Mirrored) #05-05, #11-05, #17-05

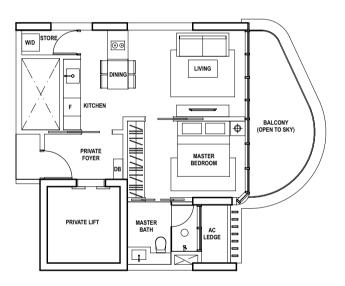





1 Bedroom 59 sq.m. (635 sq.ft.)

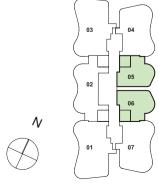
#07-06, #13-06, #19-06

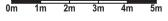
(Mirrored) #10-05, #16-05

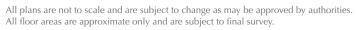










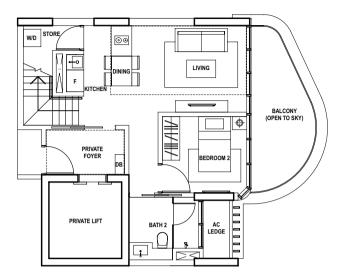


# Type Loft

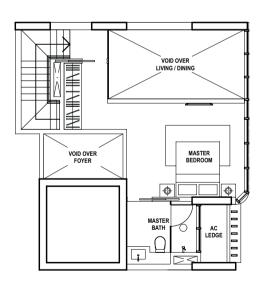
2 Bedroom 113 sq.m. (1,216 sq.ft.)

#03-06, #05-06, #09-06, #11-06, #15-06, #17-06

(Mirrored) #03-05, #06-05, #08-05, #12-05, #14-05, #18-05



LOWER LEVEL (dotted line denotes double height ceiling space)



UPPER LEVEL





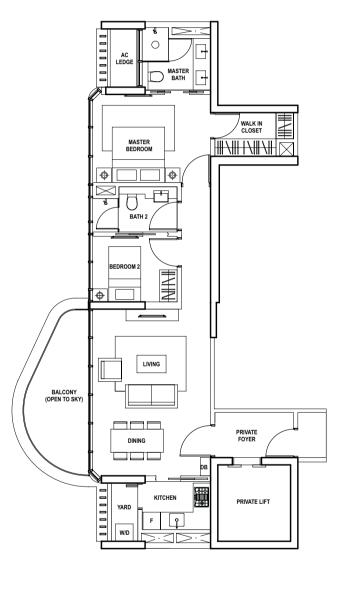
Type B1

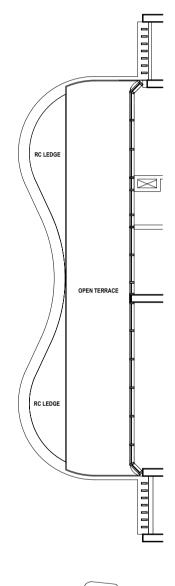
2 Bedroom 92 sq.m. (990 sq. ft.)

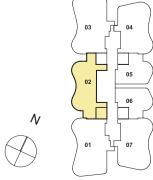
#06-02 to #12-02; #15-02 to #19-02 Type B1a

2 Bedroom 113 sq.m. (1,216 sq.ft.)

#05-02







0m 1m 2m 3m 4m 5m

All plans are not to scale and are subject to change as may be approved by authorities. All floor areas are approximate only and are subject to final survey.



All plans are not to scale and are subject to change as may be approved by authorities. All floor areas are approximate only and are subject to final survey.

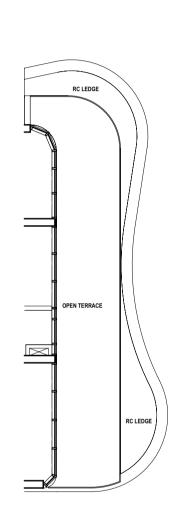
# Type B2

2 Bedroom 104 sq.m. (1,119 sq.ft.)

#06-04 to #19-04

(Mirrored) #06-07 to #19-07

# AC LEDGE BALCONY OPEN TO SKY) MASTER BEDROOM WID WILLIAM WALKIN MALKIN MALKI



Type B2a

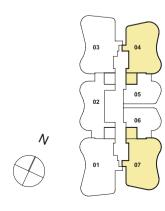
119 sq.m. (1,281 sq.ft.)

2 Bedroom

#05-04

#05-07

(Mirrored)

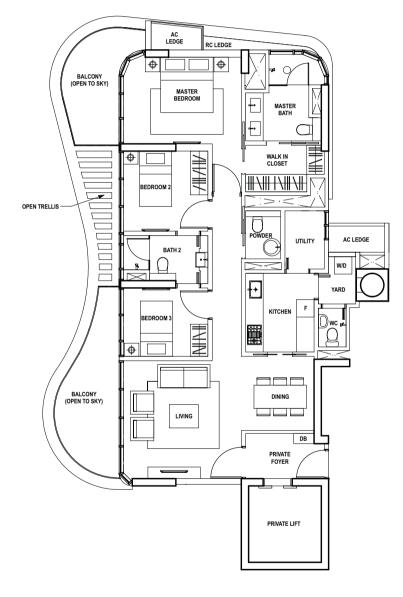


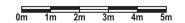
# Type C1

3 Bedroom 124 sq.m. (1,335 sq.ft.)

#06-03 to #19-03

(Mirrored) #06-01 to #19-01





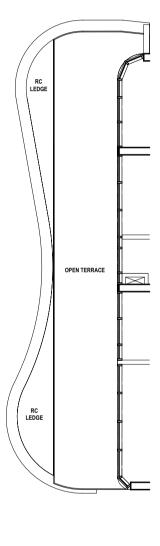
All plans are not to scale and are subject to change as may be approved by authorities. All floor areas are approximate only and are subject to final survey.

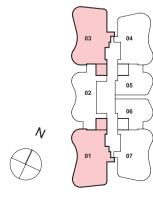


3 Bedroom 142 sq.m. (1,528 sq.ft.)

#05-03

(Mirrored) #05-01



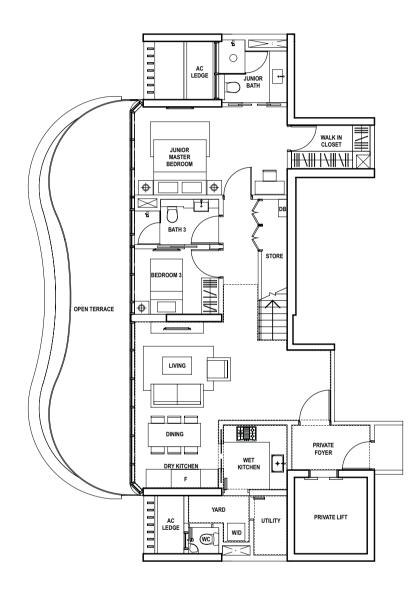




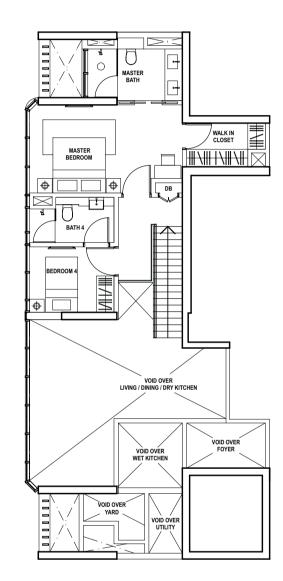
All plans are not to scale and are subject to change as may be approved by authorities. All floor areas are approximate only and are subject to final survey.

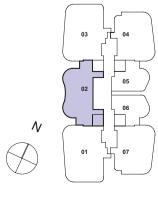
4 Bedroom 236 sq.m. (2,540 sq.ft.)

#03-02



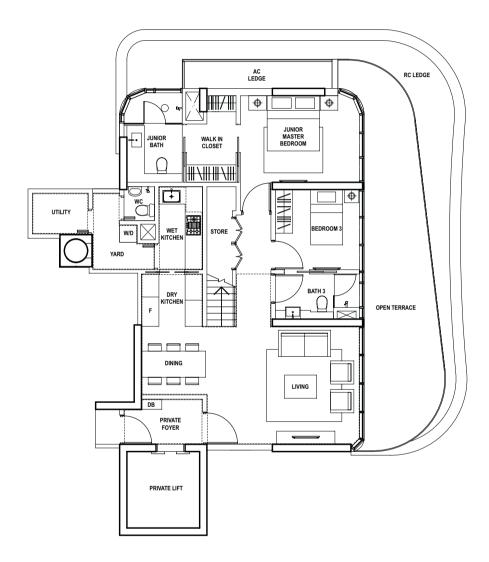






4 Bedroom 247 sq.m. (2,659 sq.ft.)

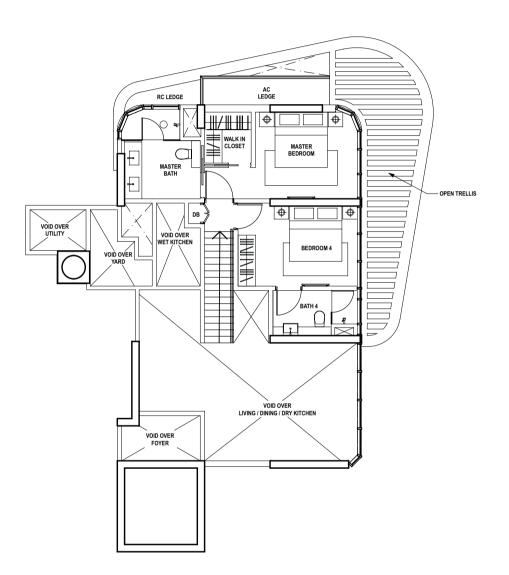
#03-04

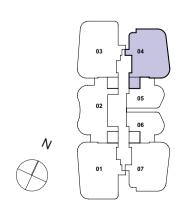


LOWER LEVEL (dotted line denotes double height ceiling space)



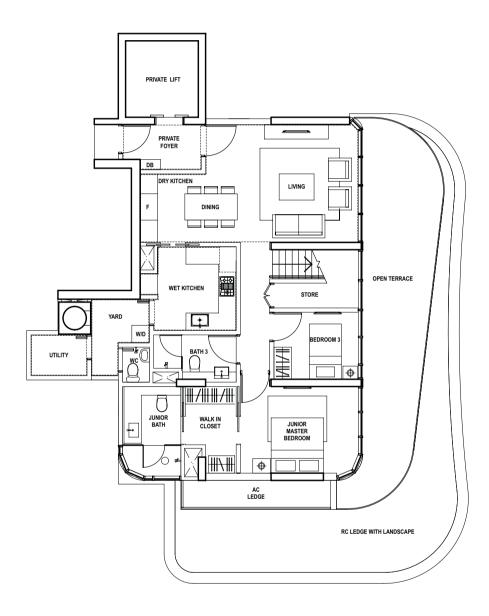
All plans are not to scale and are subject to change as may be approved by authorities. All floor areas are approximate only and are subject to final survey.





4 Bedroom 247 sq.m. (2,659 sq.ft.)

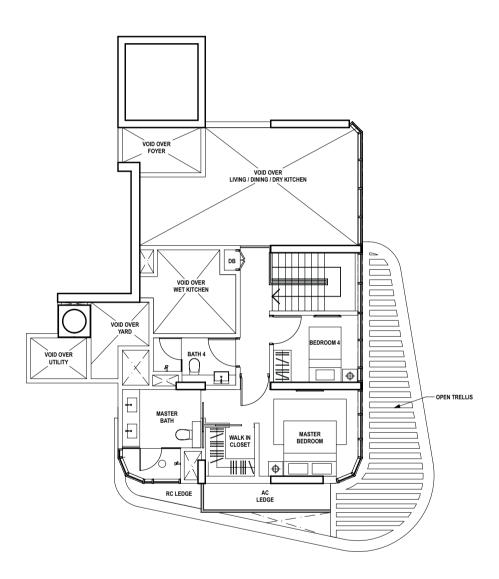
#03-07

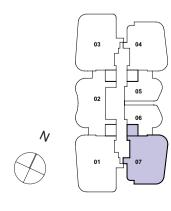


LOWER LEVEL (dotted line denotes double height ceiling space)



All plans are not to scale and are subject to change as may be approved by authorities. All floor areas are approximate only and are subject to final survey.

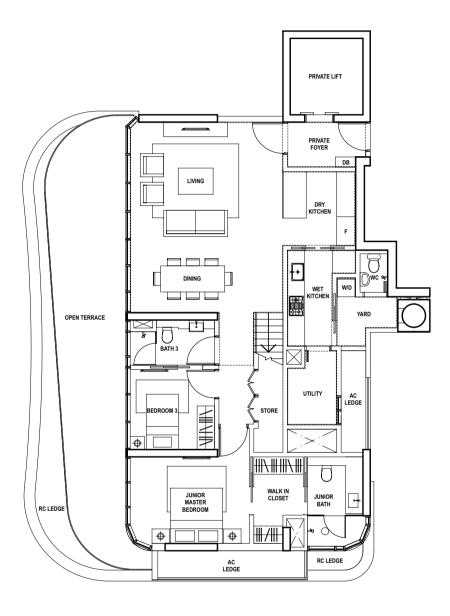




4 Bedroom 277 sq.m. (2,982 sq.ft.)

#03-01

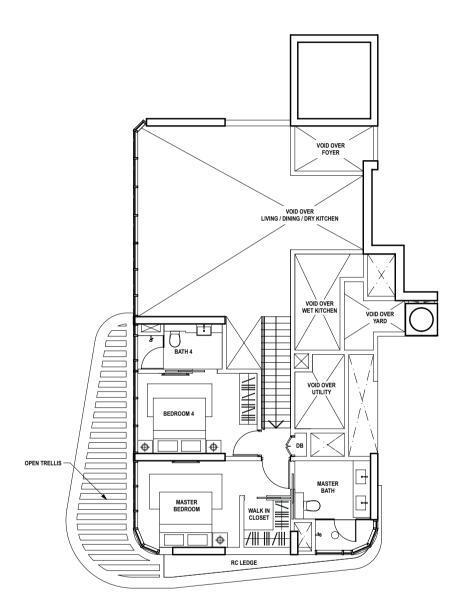
(Mirrored) #03-03

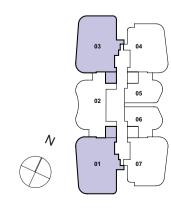


LOWER LEVEL (dotted line denotes double height ceiling space)



All plans are not to scale and are subject to change as may be approved by authorities. All floor areas are approximate only and are subject to final survey.

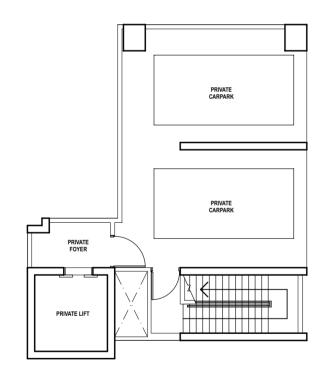




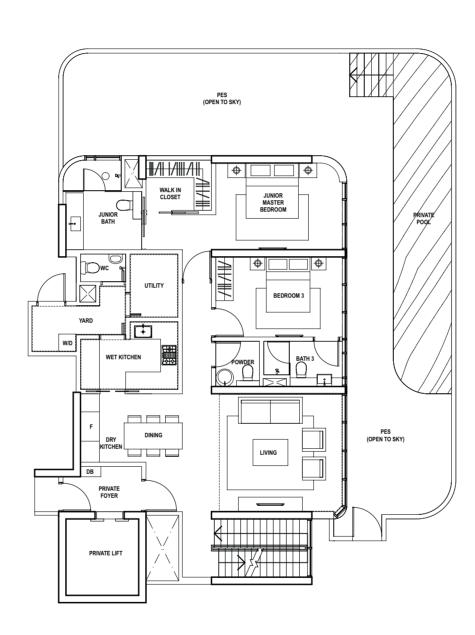
# Garden Villa

4 Bedroom 430 sq.m. (4,629 sq.ft.)

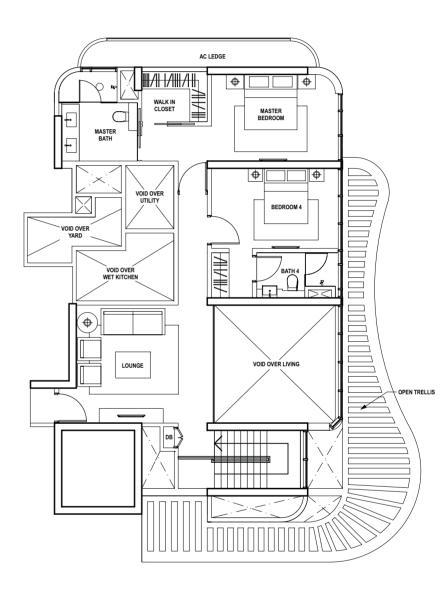
#01-04

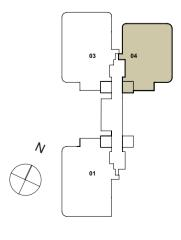


BASEMENT LEVEL



LOWER LEVEL (dotted line denotes double height ceiling space)

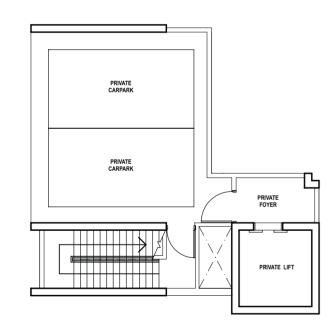




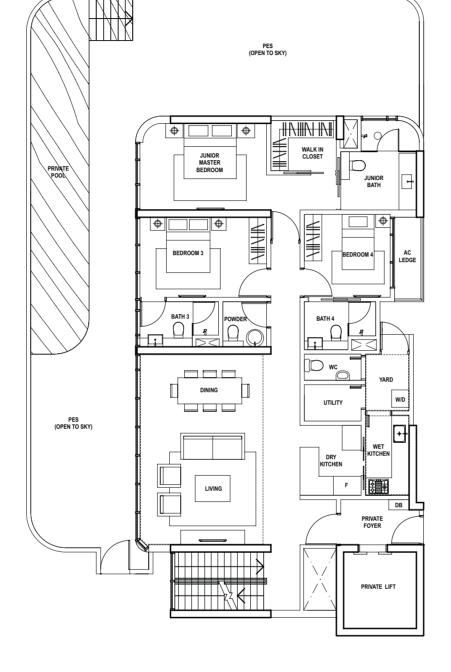
# Grand Villa 1

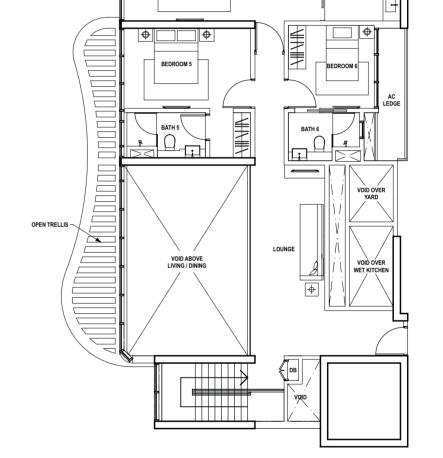
6 Bedroom 470 sq.m. (5,059 sq.ft.)

#01-03



BASEMENT LEVEL

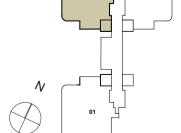




WALK IN CLOSET

LOWER LEVEL (dotted line denotes double height ceiling space)



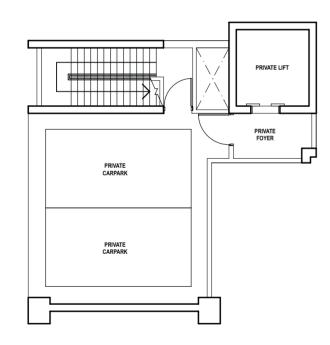


0m 1m 2m 3m 4m 5r

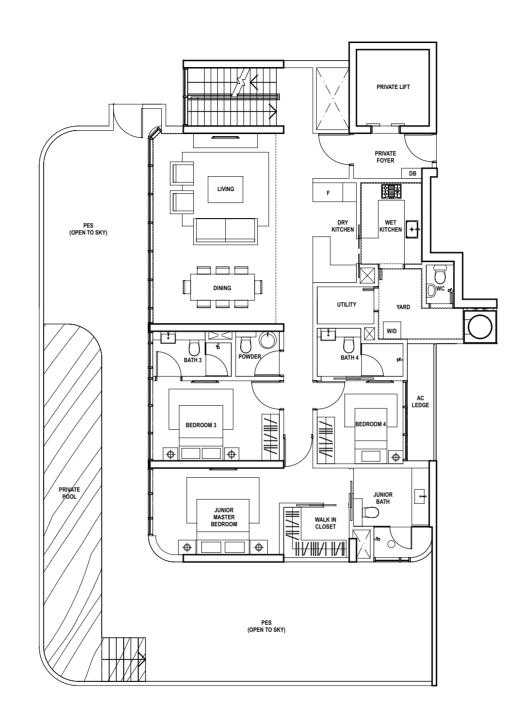
# Grand Villa 2

6 Bedroom 481 sq.m. (5,177 sq.ft.)

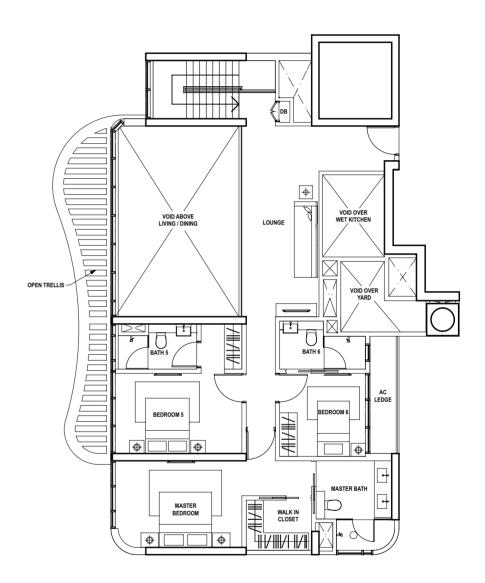
#01-01

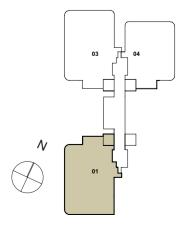


BASEMENT LEVEL



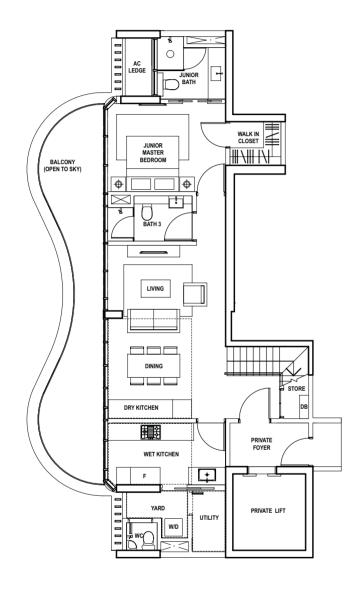
LOWER LEVEL (dotted line denotes double height ceiling space)



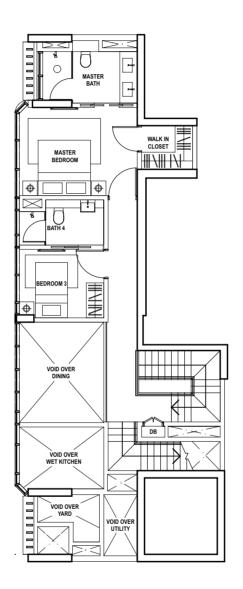


3 Bedroom 309 sq.m. (3,326 sq.ft.)

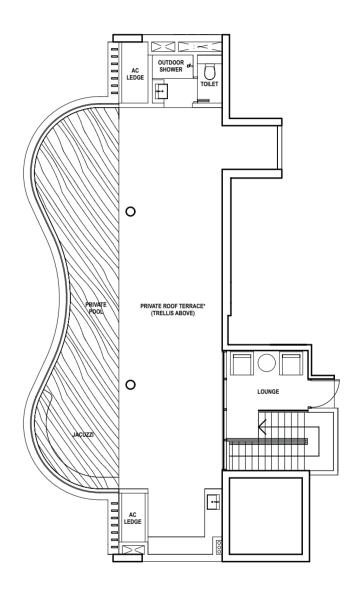
#20-02

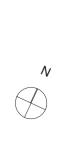










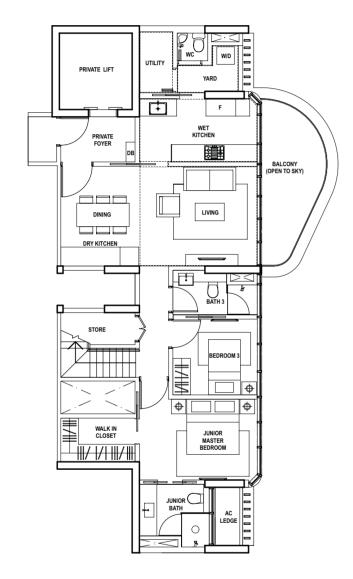




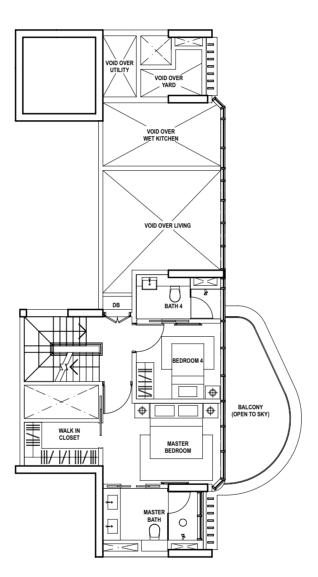
4 Bedroom

311 sq.m. (3,348 sq.ft.)

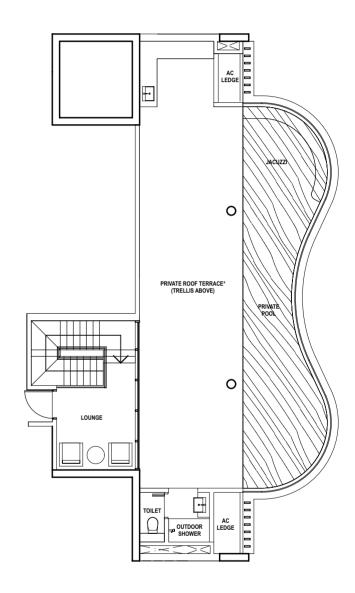
#20-05

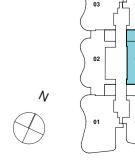







UPPER LEVEL

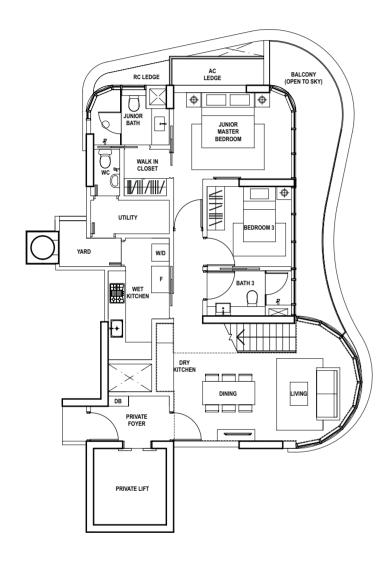




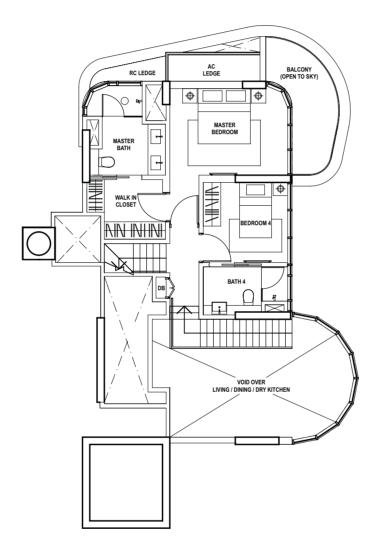


4 Bedroom 308 sq.m. (3,315 sq.ft.)

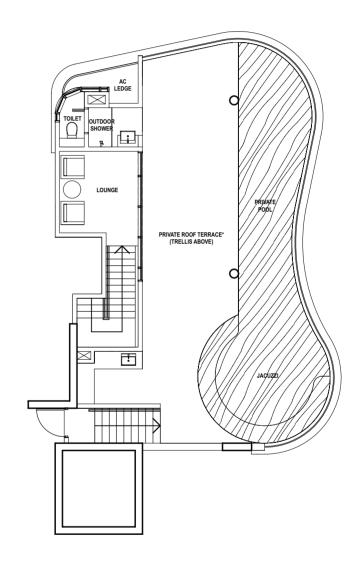
#20-04



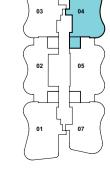






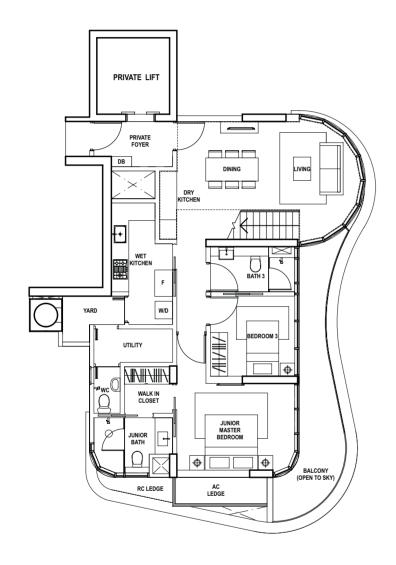




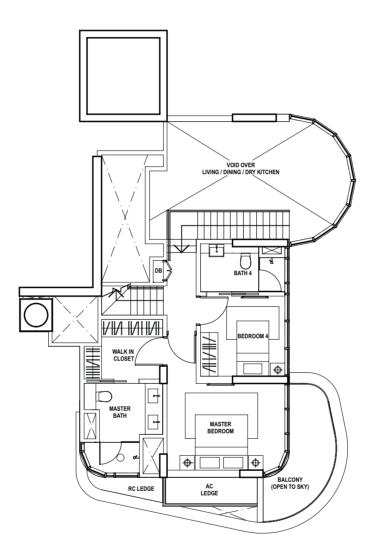


4 Bedroom 308 sq.m. (3,315 sq.ft.)

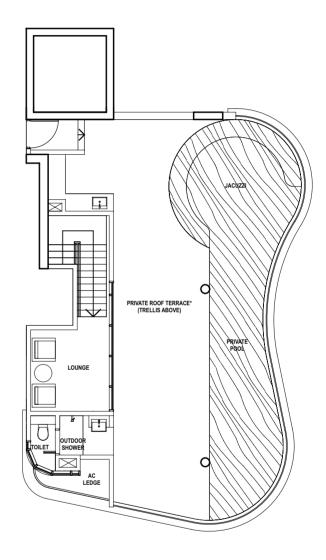
#20-07

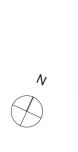


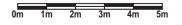




UPPER LEVEL

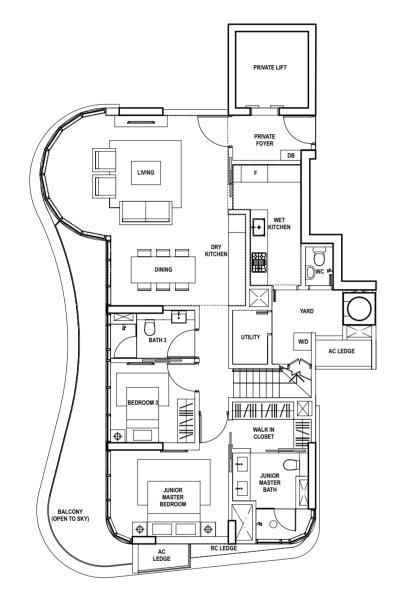




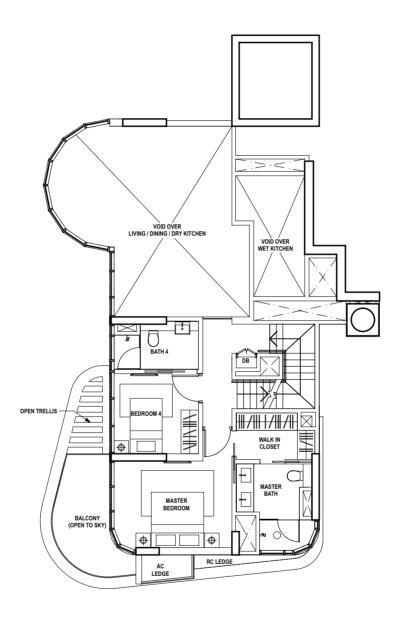


4 Bedroom 381 sq.m. (4,101 sq.ft.)

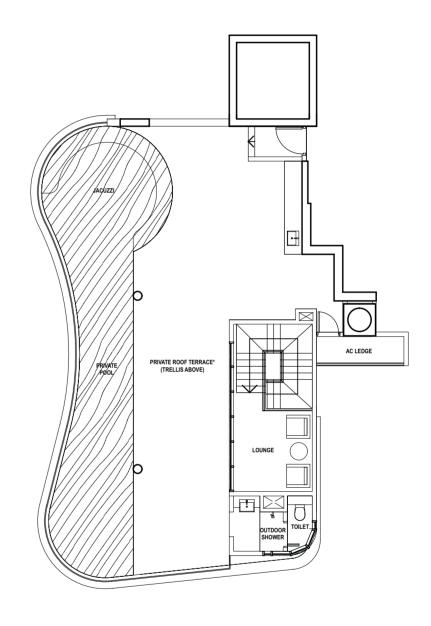
#20-01



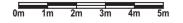






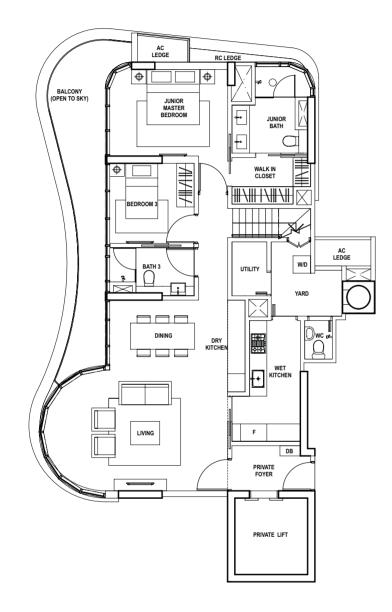


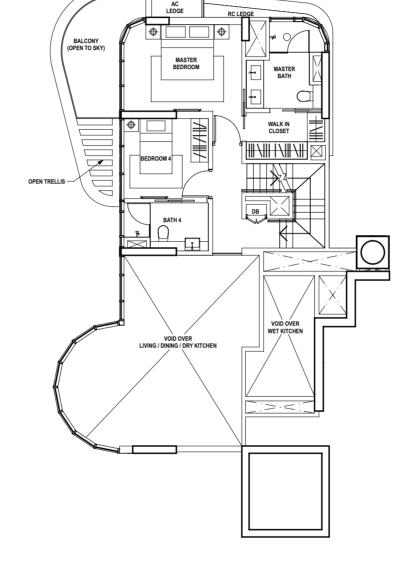


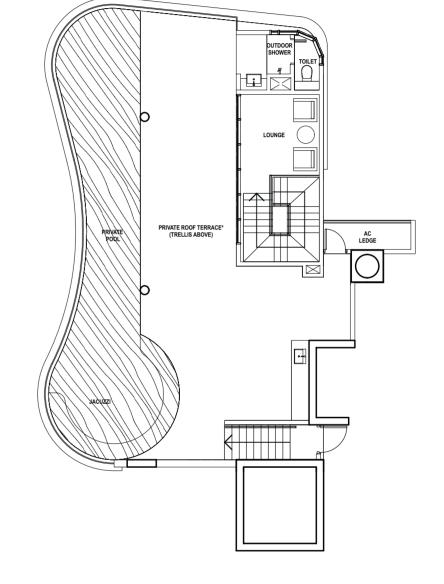


4 Bedroom 382 sq.m. (4,112 sq.ft.)

#20-03



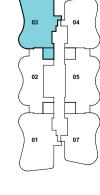




LOWER LEVEL (dotted line denotes double height ceiling space)

UPPER LEVEL





# **Specifications**

#### 1.0 Foundation

a) Cast in-situ Bored Pile foundation

#### 2.0 Superstructure

Generally reinforced concrete and/or post-tensioned concrete floor

#### 3.0 Walls

- External Walls: Reinforced Concrete, Precast Panel and/or Common Bricks
- b) Internal Walls: Reinforced Concrete, Precast Panel, Common Bricks and/or Dry Wall
- Boundary Walls: Reinforced Concrete and/or Common Bricks

#### 4.0 Roof

a) Flat roof: Reinforced Concrete roof complete with waterproofing and insulation

#### 5.0 Ceiling

 a) Private Foyer, Living, Dining, Bedroom, Corridor, Bathroom, Powder Room, Kitchen, Dry/Wet Kitchen, Yard, Utility, WC, Store, Balcony, PES and Open Terrace: Skim coat with emulsion paint and/or plaster board with emulsion paint and/or moisture-resistant board with emulsion paint (where applicable)

#### 6.0 Finishes

- a) Walls (For Apartment):
  - Private Foyer, Living, Dining, Bedroom, Family Lounge, Dry Kitchen, Utility, Yard, and Store: Cement and sand plaster and/or skim coat with emulsion paint finish to all exposed surfaces (where applicable)
  - ii) Master Bathroom, Junior Master Bathroom and Powder Room: Stone or equivalent tiles up to false ceiling and exposed surfaces only (no stone/tiles behind vanity counter and mirror) and mosaic tiles at shower area (where applicable)
  - iii) All other Bathrooms: Homogeneous tiles or equivalent up to false ceiling and exposed surfaces only (no tiles behind vanity counter and mirror)
  - iv) Kitchen and Wet Kitchen: Homogeneous tiles or equivalent (up to false ceiling and/or other heights as may be determined by Vendor, and no tiles behind kitchen cabinets/glass backsplash) (where applicable)
  - v) WC: Homogeneous tiles or equivalent (up to false ceiling) (where applicable)
  - vi) PES, Balcony, Open Terrace and Private Roof Terrace: Cement and sand plaster and/or skim coat with emulsion paint and/or textured paint finish (where applicable)

#### b) Walls (For Common Areas)

- Basement and 1st Storey Lift Lobbies: Aluminiumframed with glass panels and/or stone or equivalent tiles up to false ceiling and exposed surfaces only (where applicable)
- Corridors and External Wall: Cement and sand plaster and/or skim coat with emulsion paint finish to all exposed surfaces
- iii) Storey Shelter: Skim coat on RC wall with emulsion paint finish to all exposed surfaces

#### c) Floor (For Apartment):

i) Private Foyer, Living, Dining and Dry Kitchen: Stone or equivalent tiles with skirting (where applicable)

- Master Bathroom, Junior Master Bathroom and Powder Room: Stone or equivalent tiles (where applicable)
- iii) All other Bathrooms, Kitchen and Wet Kitchen: Homogeneous tiles or equivalent (where applicable)
- iv) Family Lounge and All Bedrooms: Timber flooring with skirting (where applicable)
- v) Balcony, Open Terrace, Utility, WC, Store and Yard: Homogeneous tiles or equivalent with skirting (where applicable)
- vi) PES and Private Roof Terrace: Timber decking (where applicable)
- d) Floor (For Common Areas):
  - i) Basement and 1st Storey common area lift lobbies: Stone or equivalent tiles
  - ii) Corridors: Homogeneous tiles or equivalent with skirting
  - iii) Storey Shelter and Escape Staircase: Cement and sand screed

#### 7.0 Windows

a) Aluminium-framed glass windows

#### 8.0 Doors

- a) Main Door: Timber doors or timber sliding doors
- b) Unit Rear Door and Basement Entrance Door (For Type Villa only): Approved fire-rated timber door
- Bedroom, Bathroom, Powder Room, DB Closet and Store: Timber door or Timber sliding door or timber bi-fold door (where applicable)
- d) Walk in Wardrobe: Timber door or Timber sliding door (where applicable)
- e) Kitchen and Wet Kitchen: Timber door or Timber sliding door with glass infill (where applicable)
- f) Balcony, Open Terrace and Private Roof Terrace: Aluminium-framed glass doors (where applicable)
- g) PES (For Type Villa only): Metal gate
- h) Yard: Bi-fold doors or sliding door (where applicable)
- i) WC and Utility: Bi-fold doors (where applicable)
- Selected quality door locksets and ironmongery shall be provided where applicable

#### 9.0 Sanitary Fittings

- a) Master Bath (all unless otherwise specified):
  - i) 1 shower area with shower set and overhead shower
  - ii) 1 stone vanity top complete with 2 basins and mixers (except Types A and Loft)
  - iii) 1 stone vanity top complete with 1 basin and mixer (Types A and Loft only)
  - iv) 1 water closet
  - v) 1 toilet roll holder
  - vi) 1 towel rail
  - vii) 1 mirror cabinet
  - viii) 1 robe hook
- b) Junior Master Bath (For Types Villa, Grandeur and Penthouse only):
- i) 1 shower area with shower set and overhead shower
- ii) 1 stone vanity top complete with 1 basin and mixer
- iii) 1 water closet
- iv) 1 toilet roll holder
- v) 1 towel rail
- vi) 1 mirror cabinet
- vii) 1 robe hook

#### c) Common Bath:

- i) 1 shower area with shower set
- ii) 1 stone vanity top complete with 1 basin and mixer
- iii) 1 water closet
- iv) 1 toilet roll holder
- v) 1 towel rail
- vi) 1 mirror cabinet
- vii) 1 robe hook
- d) Powder Room (Types C and Villa only):
  - i) 1 free standing basin and mixer
  - ii) 1 water closet
  - iii) 1 toilet roll holder
  - iv) 1 mirror
  - v) 1 robe hook
- e) WC (Types C, Villa, Grandeur and Penthouse only):
  - i) 1 wash basin with tap
  - ii) 1 shower set
  - iii) 1 water closet
  - iv) 1 toilet roll holder
  - v) 1 mirror
  - vi) 1 robe hook
- Open Shower (Type Penthouse only):
  - i) 1 shower area with shower set
  - ii) 1 stone vanity top complete with 1 basin and mixer
  - iii) 1 water closet
  - iv) 1 toilet roll holder
- v) 1 towel rail
- vi) 1 mirror vii) 1 robe hook

#### 10.0 Electrical Installations

- a) Refer to "Schedule of Electrical Provisions" for details
- Electrical wiring in concealed conduits below false ceiling level where possible. Electrical wiring above false ceiling in exposed and/or concealed conduits and/or trunking

#### 11.0 TV/Telephone

a) Refer to "Schedule of Electrical Provisions" for details

#### 12.0 Lightning Protection

 a) Lightning protection system shall be provided in compliance with Singapore Standard SS-555: 2010

#### 13.0 Painting

a) Internal and External wall: Emulsion paint finish

#### 14.0 Waterproofing

 Waterproofing shall be provided to floors of all Bathrooms, Powder Rooms, WC, Kitchen, Wet Kitchen, Yard, PES (below decking), Balcony, Open Terrace, Private Roof Terrace (below decking), AC Ledges, Roof Areas and slabs as and where applicable

#### 15.0 Driveway and Car Park

- Basement Car Park: Reinforced concrete floor with epoxy coating and/or cement and sand screed
- Driveway and Drop-Off at Basement 1: Reinforced concrete floor with epoxy coating and/or stone pavers or equivalent

#### 16.0 Recreational Facilities

- a) Main Entrance
- b) Feature Green Wall
- c) Guard House

- d) Cascade Planter
- e) Drop off and Waiting Area
- Drop off Water Feature
- g) Children's Topo Playground
- n) Pool Deck
- i) Kid's Pool
- j) Poolside Water Feature
- k) 48m Lap Pool
- l) Jacuzzi
- m) Hammock Lounge
- n) Dining Pavilion
- o) BBO Area
- p) Poolside Shower
- a) Clubhouse
- r) Gym (Level 2)
- s) Steam Room (Level 2)
- t) Sky Terrace (Level 13)

#### 17.0 Additional Items

- Kitchen Cabinets: Built-in high and low level kitchen cabinets complete with stone surface worktop or equivalent
- b) Kitchen (Types A, Loft, B and C only), Wet Kitchen (Villa, Grandeur and Penthouse only): 1 stainless steel kitchen
- c) Kitchen Appliances:
  - i) Types A and Loft only: Cooker Hood, Induction Cooker Hob, Oven, Integrated Fridge and Washer
  - ii) Types B and C only: Cooker Hood, Gas Cooker Hob, Oven, Integrated Fridge and Washer cum Dryer
  - iii) Types Villa, Grandeur and Penthouse only: Cooker Hood, Gas Cooker Hob, Oven, Fridge, Under Counter Wine Chiller, Built-in Coffee Machine, Washer and Dryer
- d) Wardrobes: Built-in Wardrobes to all Bedrooms and/or Walk-in Closet (where applicable)
- e) Air Conditioning:
  - i) Concealed ducted fan coil units to Living/Dining, Master Bedroom and Junior Master Bedroom (where applicable), Family Lounge (Type Villa Only) and Bedrooms on Upper Floors (Type Penthouse only)
  - ii) Exposed wall mounted fan coil unit to Bedrooms (except bedrooms on upper floor of Penthouse) and Lounge (Type Penthouse Only)
- f) Swimming Pool:
  - i) For Type Villa only: Swimming pool provided in PES
  - ii) For Type Penthouse only: Swimming pool with Jacuzzi and 1 stainless steel sink c/w cover and tap provided at private roof terrace.
- g) Hot Water supply to all Bathrooms, Kitchen, Wet Kitchen, Powder Room, Open Shower at Penthouses and WC (where applicable)
- Provision of town gas supply to kitchen hobs in all apartment units except Types A and Loft
- Private Lift Access with keycard to all units
- Security system:
  - i) Audio Video Intercom System is provided to all apartment units for communication with Guard House and Visitor Call Panel
  - ii) Security Access Card Control System will be provided in all Lift Cars, Gymnasium and side gate
  - iii) Close Circuit Television System (CCTV) surveillance will be provided at basement carpark lift lobbies,1st storey lift lobbies and designated common areas

#### **SCHEDULE OF ELECTRICAL PROVISIONS**

Types	Туре А	Туре В	Type Loft	Туре С	Grandeur	Garden Villa	Grand Villa	Penthouse 1	Penthouse 2,3,4,5,6,
Lighting Point	8	13	15	20	33	45	50	44	45
13A Power Point	8	16	15	23	27	40	47	34	35
TV Point	3	4	4	5	6	7	9	6	7
Telephone Outlet	2	3	3	5	5	6	8	5	6
Data Outlet	3	4	4	5	6	7	9	6	7
Bell Chime Point	1	1	1	1	1	1	1	1	1
Water Heater Point	2	3	3	3	5	5	7	6	6
Washing Machine Point WP*	1	1	1	1	1	1	1	1	1
Dryer Point WP*	0	0	0	0	1	1	1	1	1
Cooker Hob Point	1	1	1	1	1	1	1	1	1
Cooker Hood Point	1	1	1	1	1	1	1	1	1
Oven Point	1	1	1	1	1	1	1	1	1
Fridge Point	1	1	1	1	1	1	1	1	1
Coffee Maker Point	0	0	0	0	1	1	1	1	1
Wine Chiller Point	0	0	0	0	1	1	1	1	1
Audio / Video Intercom	1	1	1	1	2	2	2	2	2

<sup>\* &#</sup>x27;WP' denotes Weather Proof (for Washing Machine and Dryer only)

#### **Notes to Specifications**

#### A Air-conditioning system

To ensure good working condition of the air-conditioning system, the system has to be maintained and cleaned on a regular basis by the Purchaser. This includes the cleaning of filters, clearing of condensate pipes and charging of gas. The Purchaser is advised to engage his/her own contractor to service the air-conditioning system regularly.

#### **B** Television and/or Internet Access

The Purchaser is liable to pay annual fee, subscription fee and such other fees to the television and/or internet service providers or any other relevant party or any relevant authorities. The Vendor is not responsible to make arrangements with any of the said parties for the service connection for their respective channels and/or internet access.

- C Materials, Fittings, Equipment, Finishes, Installations and Appliances Subject to Clause 14.3 in the Sale and Purchase Agreement (SPA), the brand, colour and model as specified for all materials, fittings, equipment, finishes, installations and appliances to be supplied shall be provided subject to Architect's selection and market availability.
- D Layout/Location of Wardrobes, Cabinets, Fan Coil Units, Electrical Points, Television Points, Telecommunication Points, Audio Intercom System, Door Swing Positions and Plaster Ceiling Boards Layout/Location of wardrobes, kitchen cabinets, fan coil units, electrical points, television points, telecommunication points, audio intercom system, door swing positions and plaster ceiling boards are subject to Architect's final decision and design.

#### E Warranties

Where warranties are given by the manufacturers and/or contractors and/or suppliers of any of the equipment and/or appliances installed by the Vendor at the Unit, the Vendor will assign to the Purchaser such warranties at the time when vacant possession of the Unit is delivered to the Purchaser. Notwithstanding this assignment, the Vendor shall remain fully responsible for the performance of its obligations under Clause 9 and Clause 17 in the SPA.

#### F Web Portal of the Housing Project

The Purchaser will have to pay annual fee, subscription fee or any such fee to the service provider of the Web Portal of the Housing Project as may be appointed by the Vendor or the Management Corporation when it is formed

#### G False Ceiling

The false ceiling space provision allows for the optimal function and installation of M&E services. Access panels are allocated for ease of maintenance access to concealed M&E equipment for regular cleaning purposes. Where removal of equipment is needed, ceiling works will be required. Location of false ceiling is subject to the Architect's sole discretion and final design.

#### H Glass

Glass is manufactured material that is not 100% pure. Invisible nickel sulphide impurities may cause spontaneous glass breakage, which may occur in all glass by all manufacturers. The Purchaser is recommended to take up home insurance covering glass breakage to cover this possible event. Notwithstanding this note, the Vendor shall remain fully

responsible for the performance of its obligations under Clause 9 and Clause 17 in the SPA.

#### I Laminated Flooring

Laminated flooring is manufactured material which contains tonality differences to match natural wood finish. Thus, it is not possible to achieve total consistency of colour and grain in its selection and installation. Laminated floors are installed in modular planks and are subject to thermal expansion and contraction beyond the control of builder and vendor. Notwithstanding this note, the Vendor shall remain fully responsible for the performance of its obligations under Clause 9 and Clause 17 in the SPA.

#### J Marble / Compressed Marble / Limestone / Granite / Homogeneous / Porcelain tiles

Marble/compressed marble/limestone/granite are natural stone materials containing veins with tonality differences. There will be colour and markings caused by their complex mineral composition and incorporated impurities. While such materials can be pre-selected before installation, this non-conformity in the marble/compressed marble/limestone/granite as well as non-uniformity between pieces cannot be totally avoided. Granite and homogeneous/porcelain tiles are pre-polished before laying and care has been taken for their installation. However, granite and homogeneous/porcelain tiles cannot be re-polished after installation. Hence, some level differences may be felt at the joints. Subject to Clause 14.3 in the SPA, the tonality and pattern of the marble, limestone, granite or homogeneous/porcelain tiles selected and installed shall be subject to availability.

#### K Timbe

Timber is a natural material containing veins and tonal differences. Thus, it is not possible to achieve total consistency of colour and grain in their selection and installation. Timber is also subject to thermal expansion and contraction beyond the control of builder and vendor. Notwithstanding this note, the Vendor shall remain fully responsible for the performance of its obligations under Clause 9 and Clause 17 in the SPA.

#### L Mechanical Ventilation System

Mechanical Ventilation systems are provided to toilets which are not naturally ventilated.

To ensure good working condition of the mechanical ventilation system, the mechanical ventilation system for the exhaust system within internal toilets (where applicable) is to be maintained by the Purchaser on a regular basis.

#### M Wa

All wall finishes will be terminated at false ceiling level and/or at some other heights as may be determined by the Vendor. The wall finish at the exposed wall above the determined height will be plaster and paint. There will be no tiles/ stone works behind kitchen cabinets/vanity cabinet/mirror. Certain interior walls will be drywalls. The Purchaser will have to take note of this for the purpose of care and usage.

#### N Swimming Pool Filtration (Type Villa and Penthouse only)

Swimming pool filtration has to be maintained and cleaned on a regular basis by the Purchaser to ensure good working condition of the system.

# Beyond expectations



TwentyOne Angullia Park, Singapore

#### CS Land

CS Land Pte Ltd is the property arm of Chartered Straits Capital Pte Ltd, a multinational group with diversified businesses in oil, gas, minerals, infrastructure, transportation, and real estate. Its mission is to diversify the Group's venture into property investment and project development. To date, the Company's portfolio boasts completed and upcoming prime real estate development in South East Asia.

CS Land's signature developments and property investments include TwentyOne Angullia Park, a private residences located in the most sought after address in Singapore, a mixed-development comprising Grade A office, retail and service residences along Jalan Thamrin, Central Jakarta and the Sampoerna Strategic Square, a Grade A office development also located in the prime business districts in Central Jakarta, Indonesia.

Not resting on its laurels, CS Land will continue to challenge preconceived notions of luxury living and property development, bringing the world more surprises and breaths of fresh air.



Sampoerna Strategic Square, lakarta



Indonesia 1,

#### **OKP Land Pte Ltd**

OKP Land Pte Ltd is a wholly-owned subsidiary of OKP Holdings Limited (OKP). OKP is a leading homegrown infrastructure and civil engineering company in the region. It specialises in the construction of urban and arterial roads, expressways, vehicular bridges, flyovers, airport infrastructure and oil & gas-related infrastructure for petrochemical plants and oil storage terminals as well as the maintenance of roads and road-related facilities and building construction-related works. It has expanded its core business to include property development and investment. It tenders for both public and private civil engineering, and infrastructure construction projects. It has been listed on the Singapore Exchange since 26 July 2002.



Formula One race circuit around Marina Bay area in Singapore



Executive condominium project at Yuan Ching/Tao Ching Road in Singapore

# For enquiries: 6808 1848/1878

www.amber-skye.com.sg

A distinctive residence, jointly brought to you by





Developer: CS Amber Development Pte Ltd (200916566C) • Developer License No.: C1086 • Location: LOT 3078K MK25 AT 8 Amber Road • Tenure of Land: Estate in Fee Simple • Expected Date of Vacant Possession: 30 June 2017 • Expected Date of Legal Completion: 30 June 2020

Whilst every reasonable care has been taken in preparing this brochure, the Developer and its agents shall not be held responsible or liable for any inaccuracies or omissions. All statements are believed to be correct but shall not be regarded as statements or representations of fact. All information and specifications are current at the time of print and are subject to change as may be required without prior notice. Nothing herein shall form part of any offer or contract. Visual representations including models, drawings, illustrations, photographs and art renderings portray artistic impressions only and are not to be taken as representations of fact. Floor areas and other measurements are approximate only and are subject to final survey. The Developer shall not be bound by any statements, representations or promises (whether written or oral) by its agents or otherwise, except as expressly set forth in the Sale and Purchase Agreement. The Sale and Purchase Agreement shall form the entire contract between the Developer and the Purchaser and shall supersede all statements, representations or promises (whether written or oral) made prior to the signing of the Sale and Purchase Agreement and shall in no way be modified by any statements, representations or promises (whether written or oral) made by the Developer and its agents unless approved by the Controller of Housing (if required) and expressly agreed to in writing between the parties.